

©2020 Northwestern Medicine

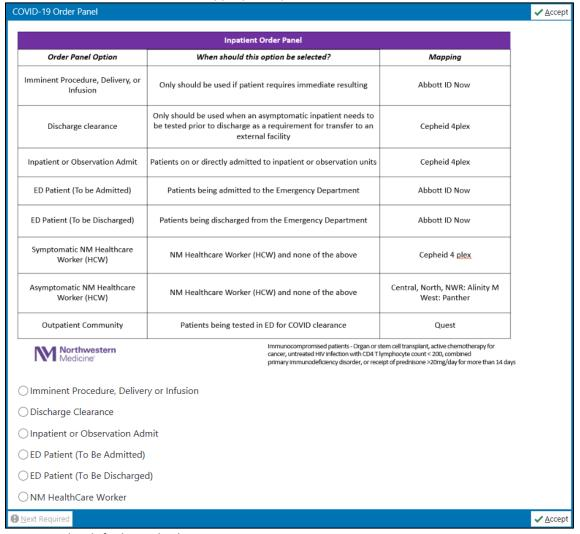
COVID-19 Order Panel

Impacted Locations	All
Intended Audience	Inpatient Physician and APP

This tip sheet will help Inpatient areas place the appropriate SARS-CoV-2-NAT order. The Order Panel displays a matrix that will help you select the option that fits the patient best.

Placing the COVID-19 Order Panel

- 1. From the Orders sidebar, type COVID, and press enter.
- 2. Select the COVID-19 Order Panel, and then Accept.
- 3. Review the matrix, and select the appropriate panel:

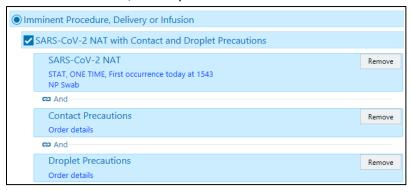


Review order defaults and select Accept.

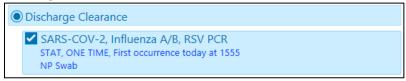


Order Panel Options

Imminent Procedure, Delivery or Infusion



Discharge Clearance

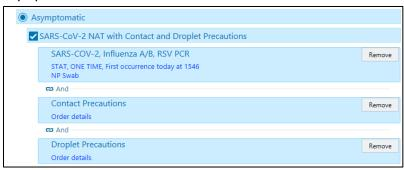


Inpatient or Observation Admit

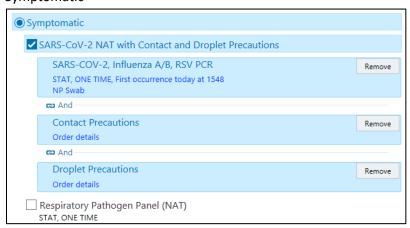
NOTE: Select Asymptomatic or Symptomatic:



Asymptomatic



Symptomatic



Page 2 of 5 Publish Date: 12/15/2020




Epic Tip Sheet

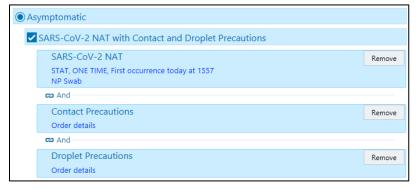
NOTE: Respiratory Pathogen Panel orders may be separated based on patient location.

ED Patient (To be Admitted)

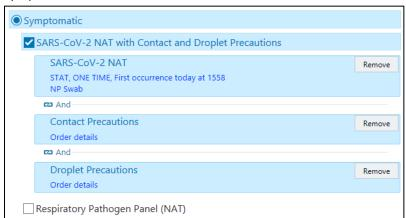
NOTE: Select Asymptomatic or Symptomatic



Asymptomatic



Symptomatic

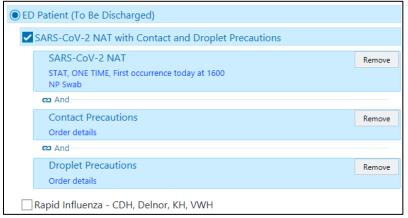


NOTE: Respiratory Pathogen Panel orders may be separated based on patient location.

COVID-19 Order Panel Page 3 of 5




ED Patient (To be Discharged)

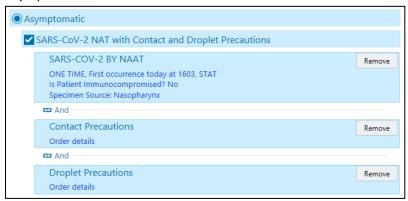


NM HealthCare Worker

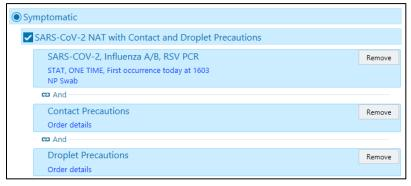
NOTE: Select Asymptomatic or Symptomatic



Asymptomatic



Symptomatic



5. Click Sign Orders.

Page 4 of 5 Publish Date: 12/15/2020



FYI

Lab may cancel and reorder with a different lab based on testing capacity. There is <u>not</u> a guarantee that results will be flagged as abnormal in Epic if referred to Quest.

Add COVID-19 Order Panel to User Favorites

To quickly place the Order Panel, add the Order Panel to user favorites.

- 1. From the Orders sidebar, click to add the COVID-19 Order Panel to favorites.
- 2. Update defaults, and click Accept.



Add to preference list

COVID-19 Order Panel Page 5 of 5